

Heavy Duty Grapples

HDR Models

SPECIFICATIONS							
MODEL	# OF TINES UPPER/ LOWER	(1) EXCAVATOR WEIGHT (Approx.) (lbs.) (MTons)	(2) ATTACHMENT WEIGHT (Approx.) (lbs.) (Kg)	(3) JAW OPENING (TIP TO TIP) (Approx.) (in) (mm)	FULLY CLOSED (in) (mm)	UPPER JAW WIDTH (in) (mm)	LOWER JAW WIDTH (in) (mm)
HDR 30	2/3	25-35,000 11-16	1,540 699	88 2,235	8 203	20.5 521	32.5 826
HDR 40	2/3	35-46,000 16-21	2,650 1,202	95 2,413	8 203	29.8 757	43.8 1,113
HDR 50	2/3	46-65,000 21-29	3,500 1,588	113 2,870	10 254	30 762	44 1,118
HDR 70	2/3	65-88,000 29-40	5,700 2,586	116 2,946	10 254	32 813	48 1,219
HDR 100	2/3	88-111,000 40-50	7,700 3,493	142 3,607	14.5 368	34 864	52 1,321
HDR 170	2/3	111-180,000 50-82	8,700 3955	150 3810	16 406	39 991	58 1,473
HDR 200	2/3	180-240,000 82-109	11,200 5091	150 3810	16 406	39 991	58 1,473

(1) Excavator weight recommendation is based on standard excavator weights and boom and/or arm lengths. All applications must be approved by Stanley LaBounty prior to sale.

(2) Weights, dimensions and operating specifications listed here are subject to change without notice. Where specifications are critical to your application, please consult Stanley.

(3) Jaw openings will vary up to 10% of spec opening, depending upon the model excavator it is mounted to.

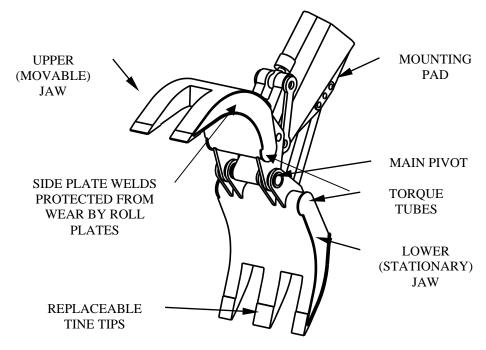
Stanley LaBounty®HDR Heavy Duty Grapples are designed for versatility and longevity. With a two tine upper jaw and a three tine lower jaw, this grapple has proven itself over the years as a preferred method for demolition, scrap handling, rock handling, land clearing and many more applications.

No Additional Hydraulics required. The HDR Grapple pins on in place of the excavator bucket, eliminating the need for additional hydraulics. A mounting pad is welded to the bottom of the excavator arm which then attaches to the position arm and the grapple's lower jaw. The grapple's upper jaw articulates using the excavator's bucket cylinder and linkage (see reverse side for more information on how the grapples operate).

Box-Tine Construction. The use of Stanley LaBounty's box-tine design and the use of high tensile, high alloy, abrasion-resistant steel creates a minimal weight, yet maximum strength tool. HDR Grapples can withstand the full digging force of the excavator on each tine.

A Proven Pivot Group. The HDR's pivot group is designed to withstand the harshest working conditions. The main pivot has a hardened pin and heat-treated bronze bearings. LaBounty Grapples utilize a spool assembly to reduce bearing friction and distribute workloads to the grapple structure. This combination reduces pin stress and excessive wear, ensuring a long service life.

HDR Grapple Components



ACCESSORIES AND WEAR PARTS

The items listed below are available for all HDR Models

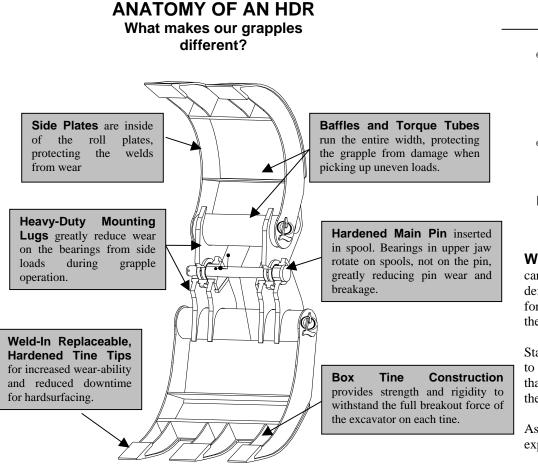
- Weld in replaceable tine tips
- Pin, spool and bushing kits to mount onto other excavator brands within the same weight class (please see table below)

HDR Grapples come in 3 basic configurations:

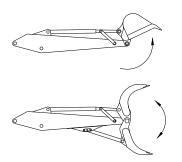
The **HDR Standard Mount** is designed with multi-machine mounts, capable of fitting to several model excavators within the same weight class by simply changing out the mounting kit (pins, bushings and spacers). This is the most economical option.

HDR Custom Mounts are designed for a specific excavator linkage (not encompassed by the standard lug design) or custom bucket linkage that is out of the ordinary.

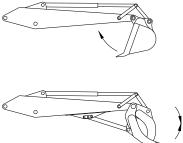
HDR Quick Coupler Mounts are designed to be captured by the Rapid Tach-III or other manufacturer's quick coupler.



HDR Grapple Operation. The HDR Grapples replace the bucket of an excavator and operates with the same controls-no additional hydraulics are required. The bucket dump control operates the HDR open and the bucket curl operates the HDR close. Please see the illustration below.



Bucket DUMP = HDR OPEN



Bucket CURL = HDR CLOSE

Warranty: The HDR Grapples carry a limited warranty against defects in material and workmanship for 12 months or 1,500 hours from the date of purchase.

Stanley LaBounty reserves the right to repair or replace only those parts that prove to have been defective at the time of purchase.

Ask your Stanley LaBounty dealer to explain this warranty in detail.

Stanley LaBounty

1538 Highway 2 Two Harbors, MN 55616 USA Tel: 218-834-2123 or 1-800-522-5059 Fax: 218-834-3879 www.stanley-hydraulic-tools.com

